



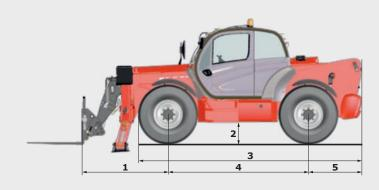
**TECHNICAL DATA SHEET** 

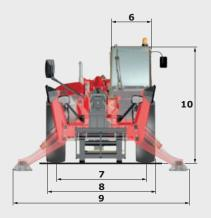






	MT 1440	MT 1440 A	MT 1440 H	MT 1440 HA	
Lifting					
Max. capacity		4000 kg			
Max. lifting height	13.53 m				
Reach at max. height	1.13 m				
Break-out force with bucket	7900 daN				
Unladen time					
Lifting	15.5 secs	15.7 secs	15.5 secs	15.7 secs	
Lowering	11.6 secs	13.3 secs	11.6 secs	13.3 secs	
Extension	16.5 secs	19.2 secs	16.5 secs	19.2 secs	
Retraction	11.9 secs	14.8 secs	11.9 secs	14.8 secs	
Crowd	4 secs				
Dump	4 secs				
<b>Fyres</b>	400/80-24				
Braking	multiple-disk brake with oil bath on front and rear axles				
Engine	PERKINS - STAGE 3B				
Туре	854E-34TA				
Cubic capacity	3400 cm <sup>3</sup>				
Power	102 HP/75 kW				
Max. torque	420 Nm - 1400 rpm				
Injection	direct				
Cooling	water				
Laden drawbar pull	1073	10730 daN 8060 daN			
Transmission	torque converter hydrostatic				
Reversing shift	electrohydraulic control				
Number of gears (forward/reverse)	4/4 3/3				
Max. travel speed	25 kph 27 kph				
(may vary according to applicable regulations)	25	крп	27	крп	
Hydraulics					
Pump		gear type with flow split	ter - 170 l/min - 270 bar		
Capacities					
Hydraulic oil	175				
Fuel	140				
Unladen weight (with forks)	10850 kg	11800 kg	10900 kg	11800 kg	
Dimensions					
1. Front wheel centre to carriage	1.90 m				
2. Ground clearance	0.37 m				
3. Overall length to front tyres	4.87 m				
4. Wheelbase	3.07 m				
5. Rear wheel centre to rear face	1.16 m				
6. Overall width of cab	0.89 m				
7. Inside tyre width	1.96 m				
8. Overall width	2.35 m				
9. Overall width (stabilizers lowered)	3.79 m				
10. Overall height	2.45 m				
Turning radius (over tyres)	3.97 m				
Frame levelling	+/- 9°				
Carriage rotation (crowd/dump)		12°/	114°		
Noise and vibration					
Noise at driving position (LpA)	82 dB				
Environmental noise (LwA)	106 dB				
Vibration to whole hand/arm	<2.5 m/s <sup>2</sup>				
Vibration on driver's body	0.985 m/s <sup>2</sup>				



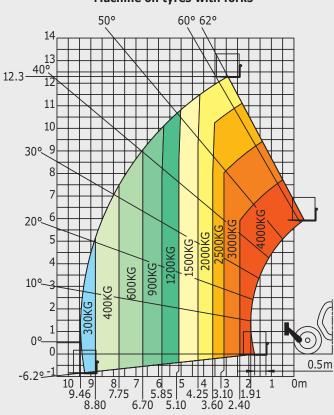


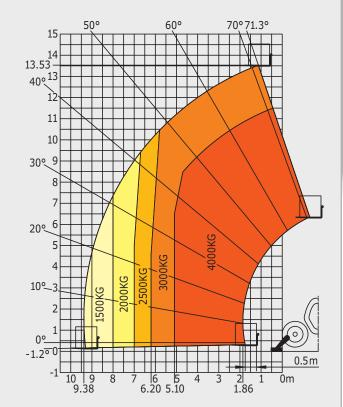


Rough Terrain Load Chart standard EN1459 B

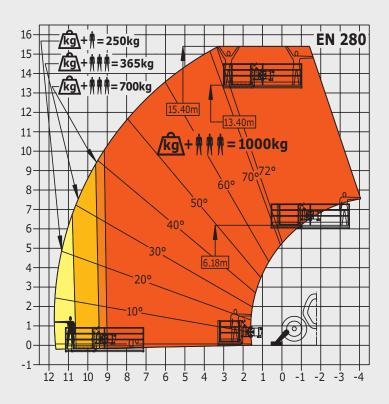
Machine on tyres with forks

Machine on stabilizers with forks





Machine on stabilizers with platform (MT 1440 A and MT 1440 HA versions)



This brochure describes versions and configuration options for Manitou products which may be fitted with different equipment. The equipment described in this brochure may be standard, optional or not available depending on version. Manitou reserves the right to change the specifications shown and described at any time and without prior warning. The manufacturer is not liable for the specifications given. For more information, contact your Manitou described at any time and without prior warning. The manufacturer is not liable for the specifications given. For more information, contact your Manitou described at any time and without prior warning. The manufacturer is not liable for the specifications is not used without authorisation. All rights reserved. The photos and diagrams contained in this brochure are provided for information only. MANITOU BFS 4. Limited company with board of directors - Share capital: 39,547,824 euros - 857 802 508 RCS Nantes